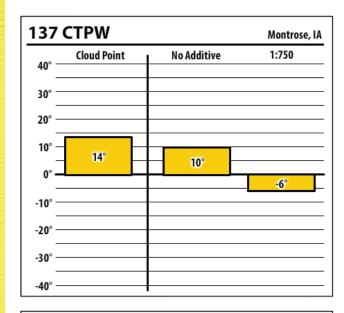
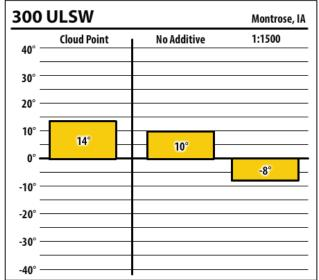
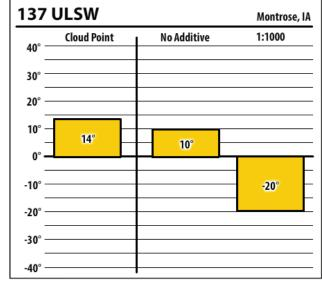
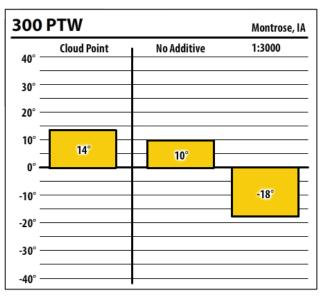


Learn more about our Winter Fuel Additive technology at schaefferoil.com



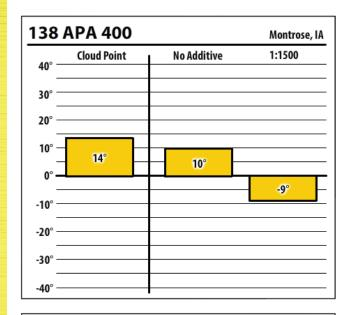


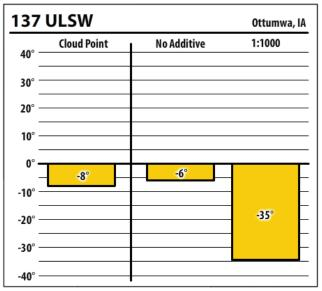






Learn more about our Winter Fuel Additive technology at schaefferoil.com



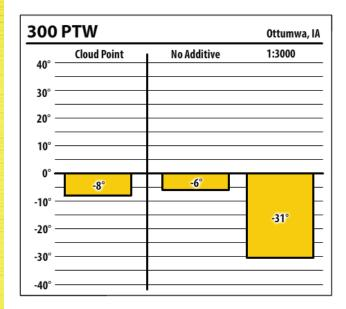



137	CTPW		Ottumwa, IA
40° —	Cloud Point	No Additive	1:750
30° —			
20° —			
10° —			
0° —	-8°	-6°	
-10° —			-31°
-20° —			3"
-30° —			
-40° —			


300	ULSW		Ottumwa, IA
40° —	Cloud Point	No Additive	1:1500
30° –			
20° –			
10° –			
0° —	-8°	-6°	
-10° _			
-20° —			-36°
-30° —			
-40° —		•	



Learn more about our Winter Fuel Additive technology at schaefferoil.com



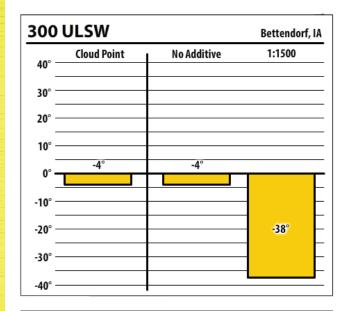


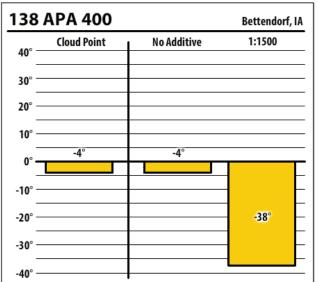


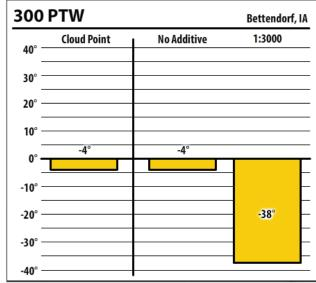
137	ULSW		Bettendorf, IA
40° —	Cloud Point	No Additive	1:1000
30° —			
20° —			
10° —			
0° —	-4°	-4°	
-10° —			
-20° —			-36°
-30° —			
-40° —			

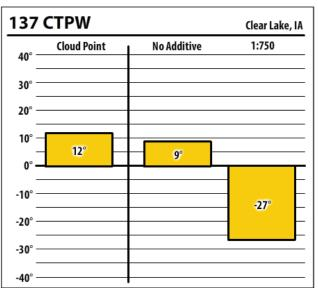


Learn more about our Winter Fuel Additive technology at schaefferoil.com



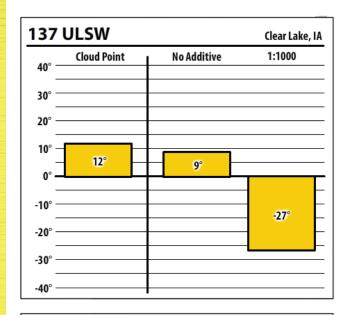


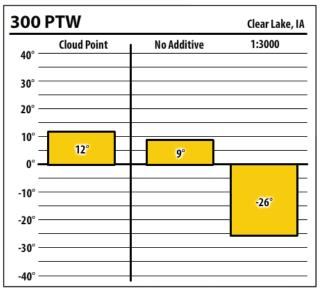


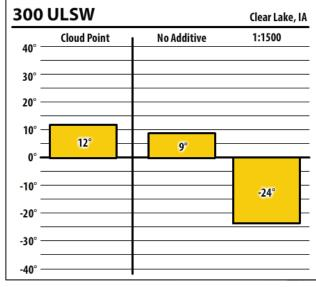


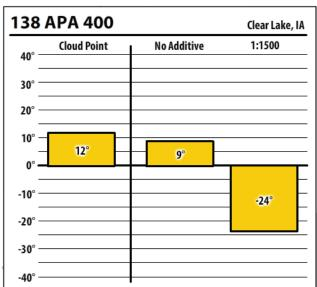


Learn more about our Winter Fuel Additive technology at schaefferoil.com



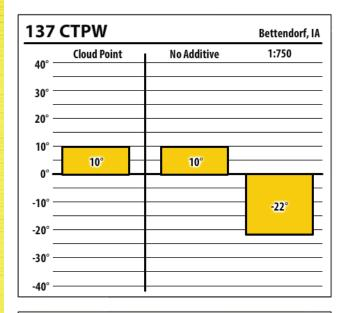


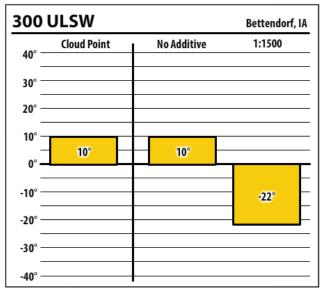


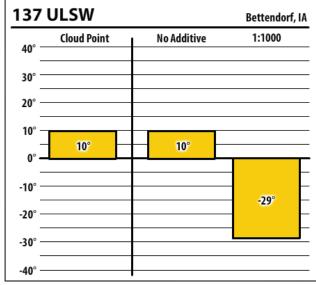


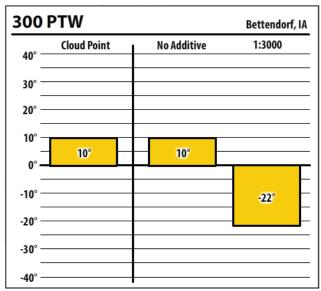


Learn more about our Winter Fuel Additive technology at schaefferoil.com



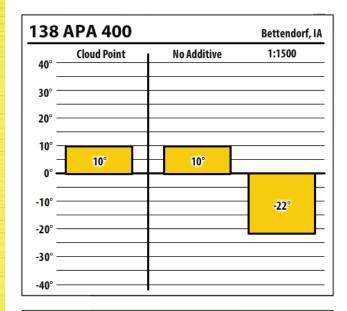








Learn more about our Winter Fuel Additive technology at schaefferoil.com



137	ULSW		Zwingle, IA
40° —	Cloud Point	No Additive	1:1000
30° —			
20° —			
10° — 0° —	9°		
-10° —		NaN°	-27°
-20° —			
-30° —			
-40° —			

13/	ULSW		Zwingle, I <i>l</i>
40° —	Cloud Point	No Additive	1:1000
30° —			
20° —			
10° —			
0° —	7°		
-10° —		NaN°	
-20° —			-29°
-30° —			
-40° —			

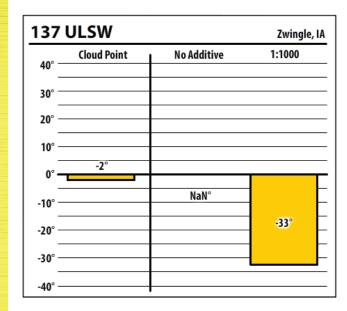
Scha	Schaeffer Winter Zwingle, IA				
40° -	Cloud Point	No Additive	1:1000		
30° -					
20° -					
10° -					
0° <del>-</del>	-4°				
-10° -		NaN°			
-20° -			-40°		
-30° -					
-40° -					



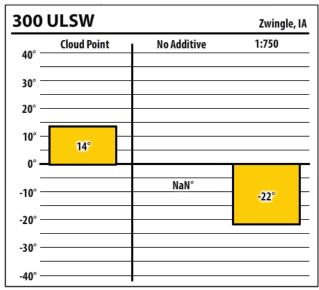
Learn more about our Winter Fuel Additive technology at schaefferoil.com

lowa

February 2019

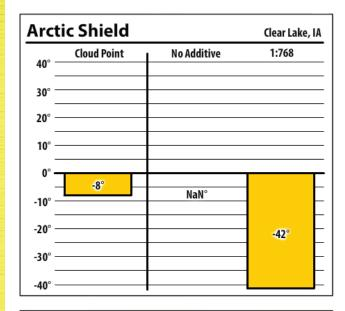


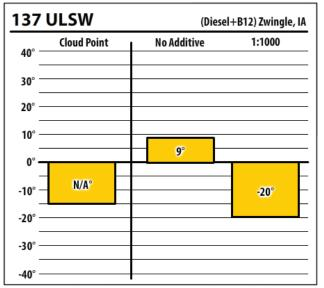
300	ULSW		Zwingle, IA
40° —	Cloud Point	No Additive	1:1500
30° =			
20° —			
10° —			
0° —	5°		
-10° —		NaN°	1
-20° —			-42°
-30° —			
-40° —			

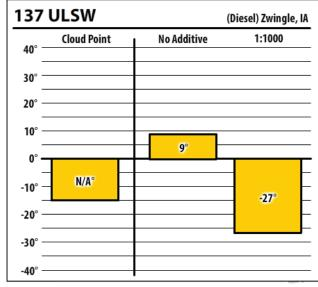


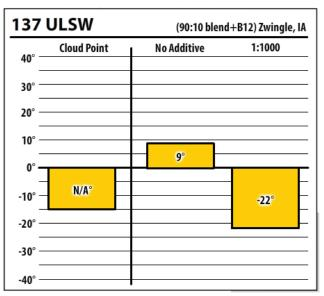


Learn more about our Winter Fuel Additive technology at schaefferoil.com



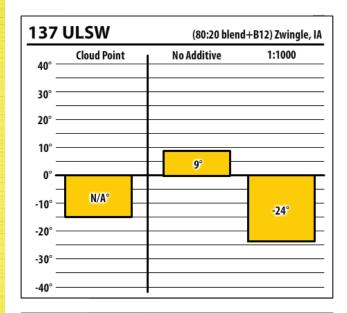


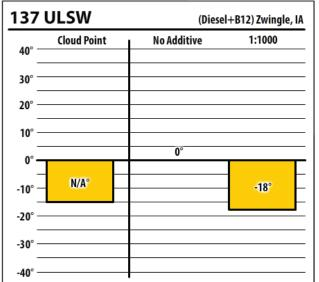


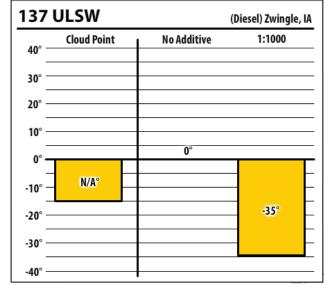




Learn more about our Winter Fuel Additive technology at schaefferoil.com



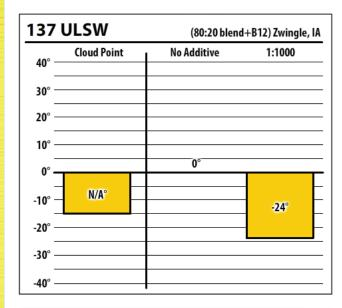


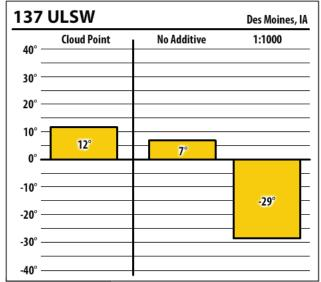



137 ULSW		(90:20 blend+B12) Zwingle, IA	
40° —	Cloud Point	No Additive	1:1000
30° —			
20° —			
10° —			
0° —		0°	
-10° —	N/A°		-20°
-20° —			
-30° —			
-40° —			

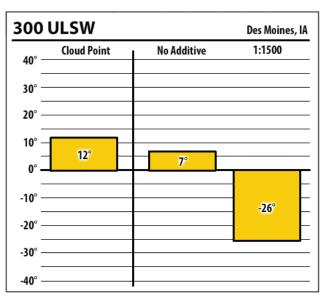


Learn more about our Winter Fuel Additive technology at schaefferoil.com











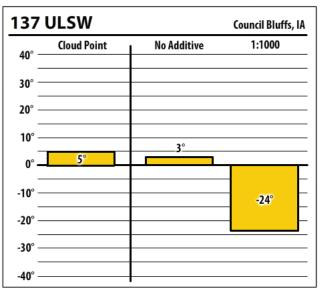


Learn more about our Winter Fuel Additive technology at schaefferoil.com



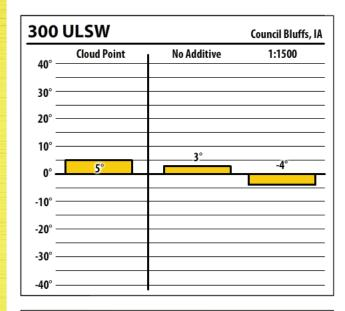
137	CTPW		Council Bluffs, IA
40° —	Cloud Point	No Additive	1:750
30° —			
20° —			
10° —		3°	
0° —	5°		-4°
-10° —			
-20° —			
-30° —			
-40° —			

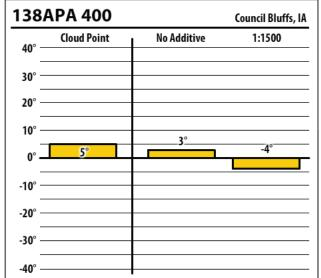


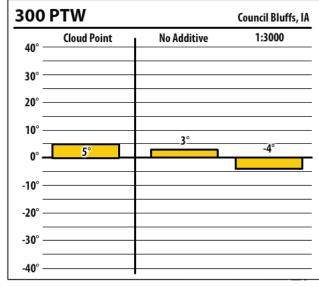


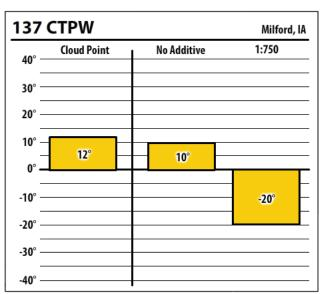


Learn more about our Winter Fuel Additive technology at schaefferoil.com



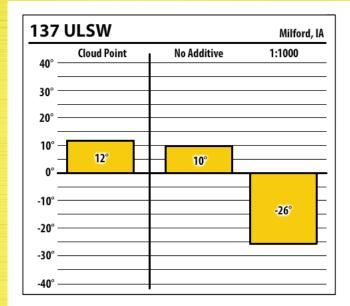


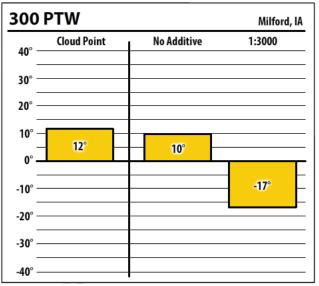


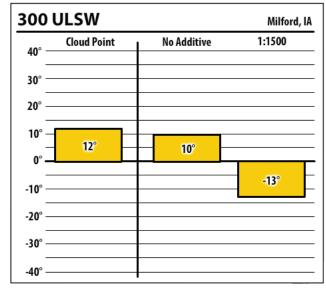


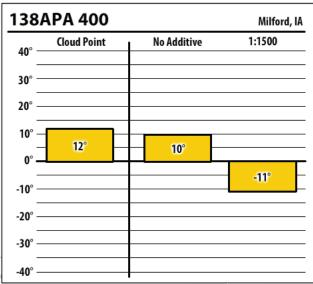


Learn more about our Winter Fuel Additive technology at schaefferoil.com












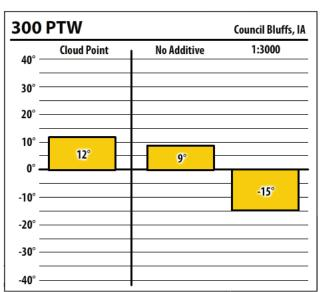


Learn more about our Winter Fuel Additive technology at schaefferoil.com



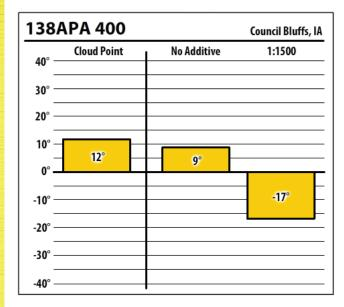








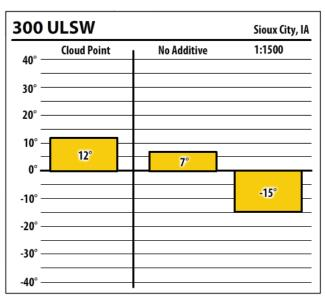


Learn more about our Winter Fuel Additive technology at schaefferoil.com



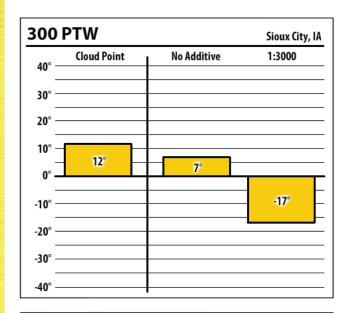


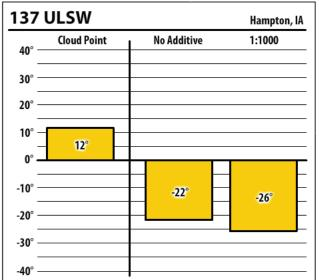


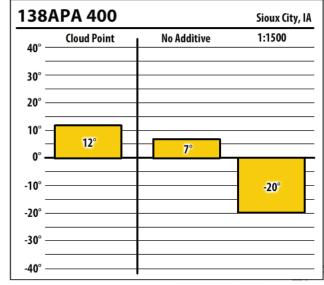


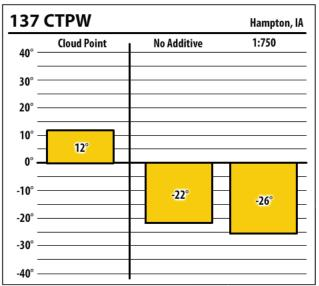


Learn more about our Winter Fuel Additive technology at schaefferoil.com











Learn more about our Winter Fuel Additive technology at schaefferoil.com

lowa

February 2019

